solaredge SolarEdge Home Smart Switch

for inverters with SetApp configuration

for ROW

V 1.1

Safety Information and Handling

- EN Quick Installation Guide DE Schnellinstallationsanleitung NL Snelle installatiegids FR Guide d'installation rapide IT Guida rapida all'installazionne ES Guía de Instalación Rápid CZ Průvodce rychlou instalací HU Gyors telepítési útmutató
- PL Przewodnik szybkiej instalacji
- SL Navodila za hitro namestitev
- SV Snabbinstallationsguide



Safety Information

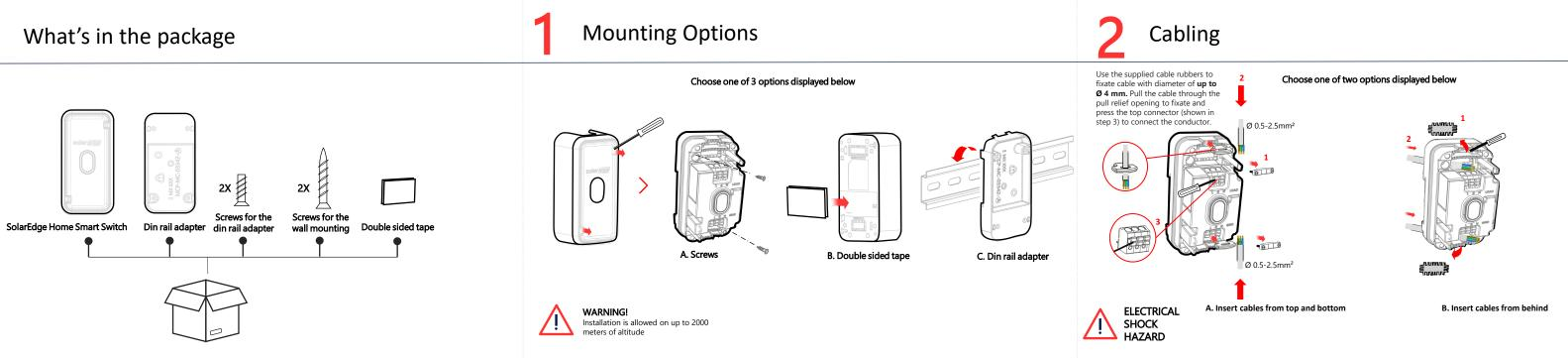


For indoor use only

- Keep children away from the device
- DO NOT use with medical or life support equipment
- DO NOT use in wet or damp area
- DO NOT clean with liquid
- Test the device locally for safe operation before attempting to control it remotely
- Use Copper conductors only
- Installation in a closed metal enclosure degrades wireless performance and must be avoided



Discard this product according to local regulations or send it back to SolarEdge.



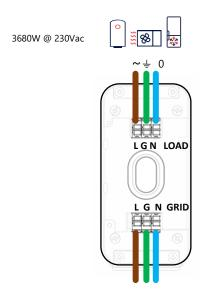
About SolarEdge

SolarEdge is a global leader in smart energy technology. By deploying world-class engineering capabilities and a relentless focus on innovation, we create smart energy products and solutions that power our lives and drive future progress

© SolarEdge Technologies, Ltd. All rights reserved. Version: 1.1, October 2023 Subject to change without notice.

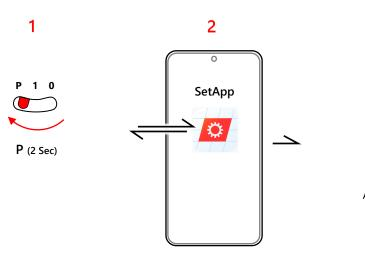


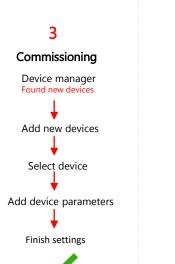
2




Pair with Inverter

Specifications







LED Indications

Button Operation

- Press for <3 seconds to operate manually
- Hold >10 seconds to reset

LED Indications

Blinking Blue – scanning for a network or connection with Home Network is lost & load off Blinking Green – scanning for a network or connection with Home Network is lost & load on Blinking Blue 30 seconds – received request of identification

Blue – connected to Home Network & load off Green - connected to Home Network & load on Blinking Red – error Flickering Blue – standby Flickering Green 5 times – reset done

System Requirements

- Inverter with SolarEdge Home Network wireless connection
- SolarEdge SetApp: smartphone application for connection to inverter and firmware >4.18.xx
- MySolarEdge: smartphone application for configuration and status reading
- iOS 10 or later or Android 6.0.1 or later

AC voltage	90 ~ 250 Vac
AC frequency	50/60 Hz
Switch rating	16A
Poles	1
Relay switching cycles	> 20,000
Operating hours	50,000hr
Installation altitude	2000m
Measurement accuracy	1%

Support Contact Information

If you have technical problems concerning SolarEdge products, please contact us: https://www.solaredge.com/service/support Subject to change without notice. Copyright © SolarEdge Inc. All rights reserved. January 2023.